Axial Lead & Cartridge Fuses

5×20 mm > Fast-Acting > 487 Series

487 Series, 5×20 mm, Fast-Acting Fuse





Agency Approvals

Agency	Agency File Number	Ampere Range	
c FLL us	E10480	8 - 20A	
A	J 50293210	8 - 20A	

Electrical Characteristics for Series

% of Ampere Rating	Opening Time		
100%	60 minutes, Minimum		
210%	30 minutes, Maximum		
275%	0.04 sec., Min.; 20 sec. Max.		
400%	0.01 sec., Min.; 1.0 sec. Max.		
1000%	0.03 sec., Max.		

Additional Information







Description

The 487 Series is a 420VAC/420VDC rated 5x20mm fast-acting ceramic body fuse, designed to ensure the best coordination between a power supply unit (PSU) and an electrical circuit breaker panel during short-circuit and over-current faults. When installed in a PSU, the 487 series fuse opens faster than the circuit breaker and removes the problematic PSU while preventing the circuit breaker from shutting down other critical systems. With 420VAC characteristics, the 487 Series is well suited for high-energy applications like 3-phase power supplies, inverters, and ballasts. With 420VDC characteristics, it is optimal for high-voltage DC power grid in data centers, telecom applications, and intelligent commercial buildings.

Features

- Lower I²t and faster tripping
- High current ratings up to 20A in a 5x20mm footprint
- Rated voltage @ 420VAC, 420VDC
- Available in cartridge and axial leaded versions
- RoHS compliant and Lead-free

Applications

- Telecom power supplies
- Data center server power supplies
- Higher energy and power efficient applications

Axial Lead & Cartridge Fuses

5×20 mm > Fast-Acting > 487 Series

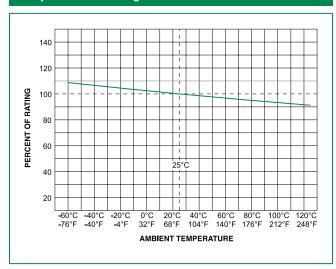


Electrical Characteristic Specifications by Item

		Max Voltage	Interrupting	Nominal	Nominal Melting	Agency Approvals	
Amp Code	Amp Rating	Rating (V)	Interrupting Rating	Cold Resistance (Ohms)	I ² t (A ² sec.)	c SN °us	A
008.	8	420VDC 420VAC		0.0134	65	Х	Х
010.	10			0.0093	130	Х	Х
12.5	12.5			0.0078	170	Х	X
015.	15			0.0075	190	Х	Х
016.	16			0.0064	260	Х	Х
020.	20			0.0043	390	x*	Х

^{*} Additional 750A@250VAC interrupting rating for 20A.

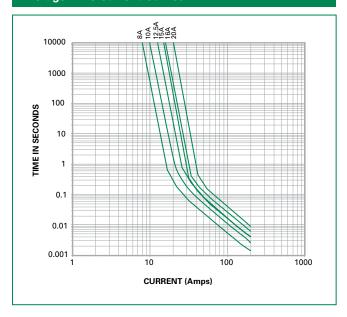
Temperature Rerating Curve



Note:

Rerating depicted in this curve is in addition to the standard derating of 25% for continuous operation.

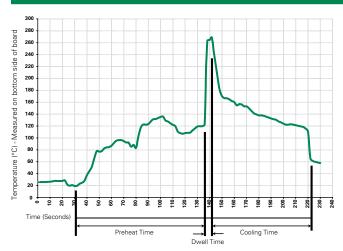
Average Time Current Curves



Axial Lead & Cartridge Fuses

5×20 mm > Fast-Acting > 487 Series

Soldering Parameters - Wave Soldering



Recommended Process Parameters:

Wave Parameter	Lead-Free Recommendation		
Preheat:			
(Depends on Flux Activation Temperature)	(Typical Industry Recommendation)		
Temperature Minimum:	100° C		
Temperature Maximum:	150° C		
Preheat Time:	60-180 seconds		
Solder Pot Temperature:	260° C Maximum		
Solder DwellTime:	2-5 seconds		

Recommended Hand-Solder Parameters:

Solder Iron Temperature: 350° C +/- 5°C

Heating Time: 5 seconds max.

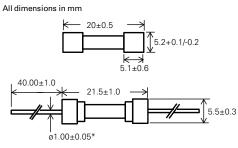
Note: These devices are not recommended for IR or **Convection Reflow process.**

Product Characteristics

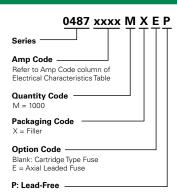
Materials	Body: Ceramic Cap: Nickel-plated Brass Leads: Tin-plated Copper		
Terminal Strength	MIL-STD-202, Method 211, Test Condition A		
Solderability	MIL-STD-202 Method 208		
Product Marking	Cap 1: Brand logo, current and voltage ratings Cap 2: Series and agency approval markings		

Operating Temperature	-55°C to +125°C	
Thermal Shock	MIL-STD-202, Method 107, Test Condition B	
Vibration	MIL-STD-202, Method 201	
Moisture Resistance	MIL-STD-202, Method 103, Test Condition A	
Salt Spray	MIL-STD-202, Method 101, Test Condition B	

Dimensions



Part Numbering System



Packaging

Packaging Option	Packaging Specification	Quantity	Quantity & Packaging Code	Reel Size	
487 Series					
Bulk	N/A	1000	MX	N/A	
Bulk	N/A	1000	MXE	N/A	

Note: *Rating of 20A has 1.20±0.05 diameter lead